C-SERIES SKID STEER LOADERS



ROC: 610-1 180 kg 36-55 kW



A PASSION FOR PERFORMANCE.

At Volvo Construction Equipment, we're not just coming along for the ride. Developing products and services that raise productivity – we are confident we can lower costs and increase profits for industry experts. Part of the Volvo Group, we are passionate about innovative solutions to help you work smarter – not harder.

Helping you to do more

Doing more with less is a trademark of Volvo Construction Equipment. High productivity has long been married to low energy consumption, ease of use and durability. When it comes to lowering life-cycle costs, Volvo is in a class of its own.

Designed to fit your needs

There is a lot riding on creating solutions that are suited to the particular needs of different industry applications. Innovation often involves high technology – but it doesn't always have to. Some of our best ideas have been simple, based on a clear and deep understanding of our customers' working lives.



You learn a lot in 180 years

Over the years, Volvo has advanced solutions that have revolutionized the use of construction equipment. No other name speaks Safety louder than Volvo. Protecting operators, those around them and minimizing our environmental impact are traditional values that continue to shape our product design philosophy.

We're on your side

We back the Volvo brand with the best people. Volvo is truly a global enterprise, one that is on standby to support customers quickly and efficiently – wherever they are.

We have a passion for performance.











Volvo Trucks

Renault Trucks







Volvo Buses



Volvo Construction Equipment

Volvo Penta



Volvo Financial Services

WORK COMFORTABLY.

It's proven that less fatigue means more productivity. The Volvo cab has it all. It features comfortable operation, both at the controls and in regard to its low noise level. It also has plenty of personal space to make operators feel more at ease.

Comfort cab

The new skid steer loader cab is spacious and safe. It meets the ROPS/ FOPS safety standards and offers operators 27% more space over previous models. Increased comfort means extended operator productivity.

Ample storage

Storage space is conveniently located under the left hand armrest. This easily accessible area gives the operator a secure place to store personal items such as keys. There is also a 12V power outlet here.



Interior noise

All models – both canopy and enclosed cab – are designed to limit noise in and around the operator environment. Less noise reduces operator fatigue and creates a more comfortable working environment.

Instrument consoles

Two consoles, positioned in the upper front cab corners, provide easy to read gauges. Simply presented instruments, situated for operator comfort, ensure easy viewing.

VOLVO

Cab access

Large side door allows operators to safely enter and exit the machine without climbing over an attachment. This minimizes the risk of slipping and the need to turn to sit down. Operators access the cab via a non-slip step. In a raised loader arm service position operators do not need to walk under the loader arm to engage the support strut.

12 24

DESIGNED FOR PERFORMANCE.

VOLVO

MC 115 C

Loader design

The unique single loader arm design delivers the loading performance and durability of a traditional machine but with the advantages of side entry and a single tower for improved visibility and safety. Our unique, single loader arm design affords operators many performance advantages. It's durable, it's safe and it provides excellent visibility. With high capacity and built in efficiency, you can perform at a higher level.

Weight distribution

Weight is evenly distributed across the machine providing stability when handling both heavy and light loads. The offset cab and engine compartment counterbalance the unique single loader arm ensuring ultimate stability and balance from side to side.



Vertical lift

Excellent vertical lift that is perfect for truck loading and material handling applications due to the increase in height and reach. Also delivers greater lift capacity for efficiency in repeated load and carry operations.

Greater fuel capacity

Best-in-class fuel tank capacity means longer operating shifts and more productivity. Spend less downtime refueling.

EASIER SERVICE. LONGER LIFE.

Access greater uptime with user-friendly serviceability. Perform routine daily checks or access major components - it's all within easy access. This means you spend less time maintaining your machine and more time earning money.

O-ring face seals

Hydraulic connections use o-ring face seal (ORFS) fittings to eliminate hydraulic leaks. ORFS connectors reduce downtime and service costs by providing a 100% leak free joint.



Loader pivot pins

Our loader arm pivot pins are larger and therefore stronger than those used by competitors. They effectively distribute the load over the single arm design for longevity and durability.

Cab tilt

The entire cab can easily be tilted forward by one person with the removal of two bolts from the inside. Gas struts lock into place for simple, safe and quick access to key internal components.

Service access

VOLVO

KE

Easy service access due to single loader arm, forwardtilting cab and large rear and top door. The skid steer loaders have 24% better SAE serviceability than competitor machines. Simple access to service and maintenance items helps provide a longer operating life.

VOLVO

LVO

SEE IT ALL. DO IT ALL.

VOL

MC 115 C



The single tower loader arm – with no horizontal cross member on the vertical lift model – provides superior visibility. The machine has a large top window and narrow ROPS cab pillars. The unique features help the operator maneuver the machine in tight areas to maximize productivity. You know the work is out there. And when you can see it all clearly, you get more of it done. Experience leading visibility all around the jobsite. Work in safety. Work with peace of mind. Work with your Volvo skid steer loader.

Cab door

The side door is the entire length of the cab. An unobstructed view provides improved visibility without the challenges found in other side mesh cages used in competitor machines. The door opens wide to 75 degrees ensuring easy entry and exit.



Loader arm service position

Dist.

The side entry and exit cab makes engaging the loader arm support a one man operation. The operator can safely exit the machine to the side and walk round the rear without passing under the loader arm.

Safety first

The large front window provides an emergency exit 2.5 times bigger than the rear emergency exit in traditional front entry machines. ROPS/FOPS and easy machine exit gives operators peace of mind in the unlikely event of machine roll-over or falling objects.

TAKE A SPIN AROUND.

Vertical lift

Ideal lift, height and reach for truck loading and material handling applications.

VOLVO



Loader design

Single loader arm design for performance, durability, improved visibility and enhanced side-entry cab access.

Radial lift

Ideal loader path for heavy duty attachments and ground engaging applications.



Customer support

Volvo will support your skid steer loader with all the parts and service assistance you

need.

Attachments

The versatility and power to use a wide range of attachments in a multitude of applications.



Cab

Designed for space, safety and comfort with ROPS/ FOPS and large emergency exit.

V0LV0

Versatility

OLNO

Increased flexibility to handle more jobs with just one machine.

MC 115C



Cab access

Safer side entry access eliminates the need to climb over a muddy and slippery bucket or attachment.



Visibility

Single tower loader arm and large top window for all-around, class-leading visibility.

No DPF

Tier 4 final - Stage IIIB compliance without the need of a DPF.



Service access

Simple, safe access to all service and maintenance areas with a forward-tilting cab and a large rear compartment door.

ATTACH AND GO.

Unleash your machine's true potential with our extensive range of attachments. Our attachments work hard for you increasing your productivity and profitability across segments including building, landscaping, demolition and road construction.

A sample of some of the attachments offered Auger

Powerful, smooth and easy for fast, effective ground hole drilling. Accepts multiple auger bits for application versatility. Hydraulically powered. Protected couplings for dependability, long life and lower costs.

Pallet forks

For pallet and material handling. Heavy-duty design provides fork strength to handle all the loads. Maximum open space between frame structure. Ideal visibility for fast, safe material handling.



6 in 1 bucket

Provides versatile material handling to dig, load, dump, push, grapple and level. Adds machine flexibility for a wide range of applications. Provides good visibility to the attachment edge.

Trencher

Ideal for utility trenching and pipe laying. High torque hydraulic motor. Heavy-duty design for dependability and long life. Provides maximum digging power for faster work. Greater versatility for increased profit opportunity.

Dozer blade

Heavy-duty, dozer blade effectively pushes and removed material. Replaceable wear parts prolong life. Optimum pushing power for fast work in heavy conditions. Year-round versatility, for use in snow and loose dirt.

Hydraulic breaker

Break through hard materials quickly and easily! Delivering consistent impact energy and superior performance, diaphragm breakers require much less maintenance.



Scrap grapple

The easy way to handle bulky or loose material of varying sizes, not just in scrap applications. High-capacity handling with outstanding material retention. Provides excellent ground visibility for safe handling. Strength and durability for long life.

Broom

A wide range of brooms are available for versatility to suit multiple applications. Ideal for fast and effective site cleanup, public maintenance, debris pickup and more. Provides an optimal view for safe, quick work.

BUILT TO RUN. SUPPORTED FOR LIFE.

Volvo will support your skid steer loader with all the parts and service assistance you need. We have a strong team of local dealers on hand to assist you to make sure your machines perform at their best and have a long operating life. Volvo won't let you down.

Dealer support network

Whatever you do, wherever you go, your Volvo Construction Equipment dealer is there with you – around the globe. A comprehensive range of dependable Volvo equipment. Trusted industry experience. Reliable parts and service support. Your local Volvo dealer is in the right place to find the right solution.

State-of-the-art machines require state-of-the-art support and your Volvo dealer can provide a catalogue of services designed to get the most out of your machine, helping you maximise uptime, productivity and resale

value. Your local Volvo dealer can provide a number of sophisticated support offers, including:

Service plans ranging from routine wear inspections, through to comprehensive maintenance and repair agreements.

Analysis and diagnostics to help you understand how your machine is running, highlight potential maintenance issues and identify where performance can be improved.





Service and support

Your dealer is ready to help increase your uptime by attending to your service needs and offering expert support. With trusted industry experience and solutions for all your jobs, Volvo offers first class support.

Taking care of your needs

VOLVO



VOL

MCIISC

Rely on your local Volvo dealer for all the support services you need. They've got the tools to help you achieve more and increase profits.

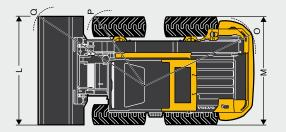
VOLVO C-SERIES SKID STEER LOADERS IN DETAIL.

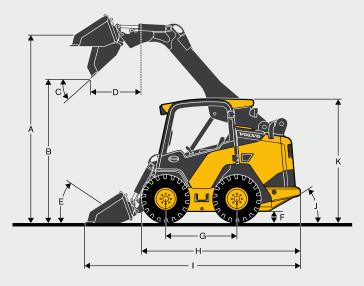






	Units	MC60C	MC70C
Engine			
Model		KDI 1903 TCR	KDI 1903 TCR
Cylinders		3	3
Fuel type		Diesel	Diesel
Displacement	cm ³	1 860	1 860
Aspiration		Turbo	Turbo
Cooling system		Liquid	Liquid
Horsepower			
SAE gross power	kW	36	42
SAE net power	kW	35.5	41.1
@ engine speed	@ rpm	2 600	2 600
Max. gross torque	Nm	225	225
@ engine speed	@ rpm	1 500	1 500
Max. no load speed	rpm	2 750	2 750
Electrical system	,		
Battery	V - Ah	12 - 109	12 - 109
Alternator	Ah	80	100
Starter	kW	2	2
Drivetrain			
Tires		10x16.5 - 8 pr	10x16.5 - 8 pr
Hydraulics system-loader			
Std hydraulic pump output flow @ rated rpm	lpm	70	70
High flow pump output @ rated rpm	lpm	-	100
Engine speed	rpm	2 600	2 600
System pressure	bar	230	230
Service capacities			
Cooling system	1	10	10
Engine crankcase with filter, change	1	9.75	9.75
Fuel tank	I	98	98
Hydraulic system - total capacity	I	43.5	43.5
Hydraulic reservoir capacity	I	26	26
Performance			
Lift arm path		Radial	Radial
Rated operating capacity (SAE)	kg	612	703
Tipping capacity (SAE)	kg	1 356	1 406
Operating weight (SAE)	kg	2 791	2 883
Breakout force, lift	kg	1 440	1 770
Breakout force, curl	kg	1 820	1 820
Maximum travel speed			
Single speed	km/h	12	12
Two speed	km/h	-	9 / 18.5
Cycle time			
Raise (lifting)	seconds	2.8	3.2
Lower (power down)	seconds	1.4	1.8
Curl	seconds	1.4	1.4
Dump	seconds	1.8	1.8





			Un	its	MC60C		MC700	:		
A	Height to h		n	nm	3 000		3 000			
В	Dump heig		n	nm	2 260 2 260					
С	Dump angle			0	42		42			
D	Dump reac		n	nm	560		560			
E	Roll back a	•		0	30		30 210			
F	Ground cle		n	nm	210					
G	Wheelbase		n	nm	1 070		1 070			
н		gth (L/bucket)	n	nm	2 740		2 740			
I	-	gth (W/bucket)	n	nm	3 490		3 490			
J	Angle of de	•		0	25		25			
К	Overall heig	5	n	nm	1 980		1 980			
L	Bucket wid			nm	1 524		1 676			
М		idth (L/bucket)		nm	1 520		1 600			
0	Turning rad		n	nm	1 650		1 650			
Ρ	0	ius front L/bucket		nm	1 010		1 010			
Q	Turning rad	ius front W/bucket		nm	2 090		2 090			
Palle	et forks	The second secon	Overall height	Overall width	Overall length	Adjustable tine s	pacing Pallet fork rating	o Overall weight		
мсе	50C		mm	mm	mm	mm	mm kg	kg		
MC6 MC7		PF-42	984	1 194	1 313	229	mm kg 1 143 2 722	206		
		PF-42 PF-48					mm kg			
MC7 Data acco	70C		984	1 194	1 313	229	mm kg 1 143 2 722	206		
MC7 Data acco	70C a ording to ket type	PF-48 Bucket	984 984	1 194 1 194 Width mm	1 313 1 466 Length mm	229 229 Height mm	mm kg 1 143 2 722 1 143 2 722 1 143 Veight kg	206 218 Heaped cap m ³		
MC7 Data acco bucl	70C a ording to ket type 60C	PF-48	984 984	1 194 1 194 Width	1 313 1 466 Length mm 800	229 229 Height mm 521	mm kg 1 143 2 722 1 143 2 722 1 143 2 722 Weight	206 218 Weaped cap m ³ 0.33		
MC7 Data acco buck	70C a ording to ket type 60C	PF-48 Bucket	984 984	1 194 1 194 Width mm	1 313 1 466 Length mm	229 229 Height mm	mm kg 1 143 2 722 1 143 2 722 1 143 Veight kg	206 218 Heaped cap m ³		
MC7 Data acco buck	70C a ording to ket type 60C	PF-48 Bucket General Purpos	984 984 se Bucket se Bucket	1 194 1 194 Width mm 1 372	1 313 1 466 Length mm 800	229 229 Height mm 521	mm kg 1 143 2 722 1 143 2 722 1 143 2 722 Weight kg 136	206 218 Weaped cap m ³ 0.33		
MC7 Data acco buck	70C a ording to ket type 60C	PF-48 Bucket General Purpos General Purpos	984 984 se Bucket se Bucket se Bucket	1 194 1 194 Width mm 1 372 1 524	1 313 1 466 Length mm 800 800	229 229 Height mm 521 521	mm kg 1 143 2 722 1 143 2 722 1 143 2 722 Weight kg 136 146	206 218 Heaped cap m ³ 0.33 0.36		
MC7 Data acco buck	70C a ording to ket type 60C	PF-48 Bucket General Purpos General Purpos General Purpos	984 984 se Bucket se Bucket se Bucket se Bucket	1 194 1 194 Width mm 1 372 1 524 1 676	1 313 1 466 Length mm 800 800 800 800	229 229 Height mm 521 521 521	mm kg 1 143 2 722 1 143 2 722 2 722 Weight kg 1 36 1 46 200	206 218 Heaped cap m ³ 0.33 0.36 0.39		
MC7 Data acco buck	70C a ording to ket type 60C	PF-48 Bucket General Purpos General Purpos General Purpos General Purpos	984 984 se Bucket se Bucket se Bucket se Bucket se Bucket	1 194 1 194 Width mm 1 372 1 524 1 676 1 829 1 372 1 524	1 313 1 466 Length mm 800 800 800 800 800 953 953	229 229 Height mm 521 521 521 521 521 521 521	mm kg 1 143 2 722 1 143 2 722 1 143 2 722 Weight kg 136 146 200 215 148 160	206 218 Heaped cap m ³ 0.33 0.36 0.39 0.43 0.40 0.45		
MC7 Data acco buck	70C a ording to ket type 60C	PF-48 Bucket General Purpos General Purpos General Purpos General Purpos Landscape Buc	984 984 se Bucket se Bucket se Bucket se Bucket se Bucket sket	1 194 1 194 Width mm 1 372 1 524 1 676 1 829 1 372 1 524 1 676	1 313 1 466 Length mm 800 800 800 800 953 953 953	229 229 Height mm 521 521 521 521 521 521 521 521	mm kg 1 143 2 722 1 143 2 722 1 143 2 722 Weight kg 1 36 1 46 200 215 1 48 1 60 217	206 218 Heaped cap m ³ 0.33 0.36 0.39 0.43 0.40 0.45 0.49		
MC7 Data acco buck	70C a ording to ket type 60C	PF-48 Bucket General Purpos General Purpos General Purpos Landscape Buc Landscape Buc Landscape Buc	984 984 se Bucket se Bucket se Bucket se Bucket sket sket sket	1 194 1 194 Width mm 1 372 1 524 1 676 1 829 1 372 1 524 1 676 1 829	1 313 1 466 Length mm 800 800 800 800 953 953 953 953	229 229 Height mm 521 521 521 521 521 521 521 521 521	mm kg 1 143 2 722 1 143 2 722 1 143 2 722 Weight kg 1 36 1 46 200 215 1 48 1 60 217 232	206 218 Heaped cap m ³ 0.33 0.36 0.39 0.43 0.40 0.45 0.49 0.54		
MC7 Data acco buck	70C a ording to ket type 60C	PF-48 Bucket General Purpos General Purpos General Purpos Landscape Buc Landscape Buc Landscape Buc Landscape Buc Landscape Buc	984 984 984 se Bucket se Bucket se Bucket se Bucket sket sket sket sket sket	1 194 1 194 Width mm 1 372 1 524 1 676 1 829 1 372 1 524 1 676 1 829 1 372 1 524 1 676 1 829 1 524	1 313 1 466 Length mm 800 800 800 800 953 953 953 953 953 953	229 229 Height mm 521 521 521 521 521 521 521 521 521 701	mm kg 1 143 2 722 1 143 2 722 1 143 2 722 Weight kg 1 36 146 200 215 148 160 217 232 203	206 218 Heaped cap m ³ 0.33 0.36 0.39 0.43 0.40 0.45 0.49 0.54 0.35		
MC7 Data acco buck	70C a ording to ket type 60C	PF-48 Bucket General Purpos General Purpos General Purpos Landscape Buc Landscape Buc Landscape Buc	984 984 984 se Bucket se Bucket se Bucket sket sket sket sket sket sket sket s	1 194 1 194 Width mm 1 372 1 524 1 676 1 829 1 372 1 524 1 676 1 829	1 313 1 466 Length mm 800 800 800 800 953 953 953 953	229 229 Height mm 521 521 521 521 521 521 521 521 521	mm kg 1 143 2 722 1 143 2 722 1 143 2 722 Weight kg 1 36 1 46 200 215 1 48 1 60 217 232	206 218 Heaped cap m ³ 0.33 0.36 0.39 0.43 0.40 0.45 0.49 0.54		

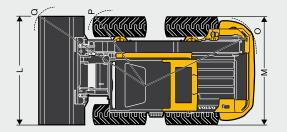
VOLVO C-SERIES SKID STEER LOADERS IN DETAIL.

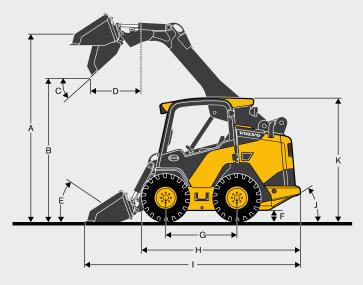






	Units	MC95C	MC115C
Engine			
Model		KDI 2054 TCR	TCAE-55
Cylinders		4	4
Fuel type		Diesel	Diesel
Displacement	cm ³	2 481	4 399
Aspiration		Turbo	Turbo
Cooling system		Liquid	Water
Horsepower			
SAE gross power	kW	46	55
SAE net power	kW	45.1	54.5
@ engine speed	@ rpm	2 600	2 200
Max. gross torque	Nm	300	400
@ engine speed	@ rpm	1 500	1 200
Max. no load speed	rpm	2 750	2 450
Electrical system			
Battery	V - Ah	12 - 109	12 - 109
Alternator	Ah	100	95
Starter	kW	2	4.2
Drivetrain			
Tires		10x16.5 - 8 pr	12x16.5 - 10 pr
Hydraulics system-loader			
Std hydraulic pump output flow @ rated rpm	lpm	70	90
High flow pump output @ rated rpm	lpm	100	125
Engine speed	rpm	2 600	2 450
System pressure	bar	230	230
Service capacities			
Cooling system	1	10	15.5
Engine crankcase with filter, change	1	9.75	15
Fuel tank	I	98	103
Hydraulic system - total capacity	1	43.5	60
Hydraulic reservoir capacity	I	26	26
Performance			
Lift arm path		Radial	Vertical
Rated operating capacity (SAE)	kg	862	1 179
Tipping capacity (SAE)	kg	1 723	2 471
Operating weight (SAE)	kg	3 200	3 734
Breakout force, lift	kg	1 570	2 669
Breakout force, curl	kg	2 140	2 585
Maximum travel speed			
Single speed	km/h	12	10.9
Two speed	km/h	9 / 18.5	10.9 / 20
Cycle time			
Raise (lifting)	seconds	4.3	5.1
Lower (power down)	seconds	2.7	3.5
Curl	seconds	1.6	1.4
Dump	seconds	2.0	1.8





			U	nits	MC95C			MC115C			
А	Height to hi	nge pin	-	mm	3 000			3 175			
В	Dump heigh			mm	2 260			2 460			
С	Dump angle			0	42			42			
D	Dump reach			mm	860			870			
Е	Roll back ar			0	30		30				
F	Ground clearance mm			mm	210		238				
G	Wheelbase			mm	1 070		1 242				
Н	Overall leng	th (L/bucket)		mm	2 780			2 940			
I	0	th (W/bucket)		mm	3 530			3 690			
J	Angle of de	parture		0	25			28.7			
К	Overall heig	ht		mm	1 980			2 090			
L	Bucket widt	h		mm	1 676			1 829			
М	Over tire with	dth (L/bucket)		mm	1 600			1 820			
0	Turning radi	us rear		mm	1 650			1 760			
Ρ	Turning radi	us front L/bucket		mm	1 140			1 010			
Q	Turning radi	us front W/bucket		mm	2 090			2 200			
		A	Overall height	Overall width	Overall length	Adjustable tine	spacing	Pallet fork	Overall weight		
Pall	et forks	AL						rating			
мся	950		mm	mm	mm	mm	mm	kg	kg		
	115C	PF-42	984	1 194	1 313	229	1 143	2 722	206		
		PF-48	984	1 194	1 466	229	1 143	2 722	218		
	a ording to ket type								Contraction of the second seco		
МС	950	Bucket		Width mm	Length mm	Height mm	v	Veight kg	Heaped cap m ³		
	15C	General Purpose Bucket		1 524	800	521	146		0.36		
		General Purpose Bucket		1 676	800	521	200		0.39		
		General Purpose Bucket		Bucket 1 829 800 521 215		215	0.43				
		General Purpo	se Bucket	1 981	981 800 521 246		246	0.47			
		General Purpo	se Bucket	2 134	800	521		261	0.5		
		Landscape Bud	cket	1 524	953	521	1 160		0.45		
		Landscape Bud	cket	1 676	953	521	217		0.49		
		Landscape Bud	cket	1 829	953	521	1 232		0.54		
		Landscape Bud	cket	1 981	953	521	264		0.58		
		Landscape Bud	cket	2 134	953	521		279	0.63		
		Multi Purpose	Bucket	1 524	953	701	701 203		0.35		
		Multi Purpose		1 676	953	701		259	0.45		
		Multi Purpose	Bucket	1 829	953	701		352	0.57		
		Multi Purpose		1 981	953	701		382	0.61		
		Multi Purpose	Bucket	2 134	953	701	401		0.66		

EQUIPMENT.

STANDARD AND OPTIONAL EQUIPMENT

STANDARD AND OPTIONAL EQUIPMENT				
• = Standard O = Optional	MC60C	MC70C	MC95C	MC115C
Engine				
3-cylinder, 12 valve, electronic common rail, liquid-cooled, direct-injection, turbocharged diesel engine	•			
4-cylinder, 16-valve, electronic common rail, liquid-cooled, direct-injection, turbocharged diesel engine		•	•	•
Meet US EPA-Tier 4f, EU-Stage IIIB (St IIIA applies to MC60C)	•	•	•	•
Self-cleaning, dual-element air cleaner, including primary filter and safety element	•	•	•	
Self cleaning, triple stage air cleaner, including built-in pre-cleaner with active scavenging, primary filter and safety element				•
12-Volt heavy-duty starter	•	•	•	•
Alternator with internal regulator	•	•	•	
Grid heater	•	•	•	
Quick cycle engine preheat	•		•	•
High-capacity radiator				
Top mounted, hydraulic oil cooler	•		•	•
Auto-idling				
Reversible fan	0	0	0	0
	0	0	0	0
Maintenance-free Diesel Oxidation Catalyst (DOC)	•	•	•	0
Spark arrestor muffler	0	0	0	0
Engine block heater 110V	0	0	0	0
Engine block heater 240V	0	0	0	0
External pre-cleaner (cyclonic type)	0	0	0	0
Cab, canopy equipment				
Isolation mounted canopy, FOPS & ROPS, with low left-hand side door	•	•	·	·
Isolation mounted, heated fully glazed sealed and pressurized cab, FOPS & ROPS, washer/wiper and sliding left hand window	0	0	0	0
Isolation mounted, Air conditioned/heated fully glazed sealed and pressurized cab, FOPS & ROPS, washer/wiper and sliding left hand window		0	0	0
Right-hand laminated glass	•	•	•	•
Cab access step	•	•	•	•
Top window	•	•	•	•
In-cab rearview mirror	•	•	•	•
Interior light	•	•	•	•
Pod stroage area	•	•	•	•
12-Volt power accessory outlet	•	•	•	•
Cup holder	•	•	•	•
Emergency exit through front windshield	•	•	•	•
Radio with Aux. In	0	0	0	0
In-cab fuse panel	•	•	•	•
In-cab analog hourmeter	0	0	0	0
Control panel				
Engine start/stop key switch	•	•	•	•
Electronic hand throttle	•	•	•	•
Electric lift and tilt hydraulic lockouts	•	•	•	•
Park brake switch	•	•	•	•
Full audible and visual warning systems (Charge pressure, Coolant temperature, Hydraulic oil and Engine oil pressure, Air filter restriction, Alternator)	•	•	·	·
Fuel gauge	•	•	•	•
Coolant temperature gauge	•	•	•	•
Hydraulic oil temprature gauge	•	•	•	•
Hourmeter	•	•	•	•
Keyless start with immobilizer	0	0	0	0

• = Standard O = Optional	MC60C	MC70C	MC95C	MC115C
Controls				
3-way function levers	•	•	•	•
7-way function levers, with 14-pin connector	0	0	0	0
Operator modes	•	•	•	•
Control pattern selection: ISO or H-pattern	0	0	0	0
Foot throttle	•	•	•	•
Seats and seat belts				
Operator seat bar	•	•	•	•
Mechanical suspension seat, vinyl	•	•	•	•
Air suspension seat, heated, with adjustable control pods, vinyl	0	0	0	0
Air suspension seat, heated, with adjustable control pods, cloth	0	0	0	0
2" retractable seat belt	•	•	•	•
3" retractable seat belt	0	0	0	0
3pts 2" retractable seat belt	0	0	0	0
3pts 3" retractable seat belt	0	0	0	0
Lighting & warning				
2 front 50-Watt work lights	•			
1 rear 50-Watt work light (2 if AC)		•	•	•
Additional (2nd) 50-Watt work light (if no AC)	0	0	0	0
Rotating beacon	0	0	0	0
Tall rotating beacon	0	0	0	0
Back-up alarm with rear light	•	•	•	•
White noise back-up alarm	0	0	0	0
Road light kit	0	0	0	0
Loader arm & Hydraulic functions				
Radial lift	•	•		
Vertical lift			•	•
Parallel lift (raise)	•	•	•	•
Lift-arm mounted auxiliary hydraulics (Flat face couplers)	•	•	•	•
Left hand mounted auxiliary couplers	0	0	0	0
Low flow case drain return line	•	•	•	•
High flow auxiliary hydraulics		0	0	0
Mechanical attachment bracket	•	•	•	•
Assisted attachment bracket	0	0	0	0
Boom Suspension System		0	0	0
Float function	•	•	•	•
Creep control	0	0	0	0
Travel lock kit	0	0	0	0
Hardide pivot pins (loader to coupler)	0	0	0	0
Driveline, undercarriage				
2 servo-assisted variable displacement piston pumps mounted in tandem	•	•	•	•
2 fixed displacement high torque motors	•	•	•	•
2-speed		0	0	0
Heavy-duty lug tires	0	0	0	0
Heavy-duty wide flotation lug tires	0	0	0	0
Non-pneumatic solid tires	0	0	0	0
Non-pneumatic cushioned solid tires	0	0	0	0
Hydraulic park brake	•	•	•	•
Twine cutter	0	0	0	0

• = Standard O = Optional	MC60C	MC70C	MC95C	MC115C
Maintenance				
Lockable rear service door	•	•	•	•
Heavy-duty, maintenance-free battery - 1000CCA	•	•	•	•
Master electrical shut-off switch	•	•	•	•
Lockable fuel cab	•	•	•	•
Tilting canopy/cab	•	•	•	•
Lift-arm support strut	•	•	•	•
Emergency boom lower valve	•	•	•	•
Segment protection packages				
Equip your Skid Steer Loader with special application package	es, ind	cludi	ng:	
FOPS level 2 roof guard				
Front screen guard				
Heavy duty rear bar				
Tilt cylinder guard				
Lexan screen				
Mud guards and fuel cap protection				
etc				

SELECTION OF VOLVO OPTIONAL EQUIPMENT

Heated cab with air conditionning for year-round comfort



Choice of Tire to best suit your job



High flow auxiliary hydraulics





Volvo assisted attachment bracket allows the operator to change attachment from the seat



VOLVO CONSTRUCTION EQUIPMENT

Volvo Construction Equipment is different. Our machines are designed, built and supported in a different way. That difference comes from an engineering heritage of over 180 years. A heritage of thinking first about the people who actually use the machines. About how to help them be safer, more comfortable, more productive. About the environment we all share. The result of that thinking is a growing range of machines and a global support network dedicated to helping you do more. People around the world are proud to use Volvo.

Not all products are available in all markets. Under our policy of continuous improvement, we reserve the right to change specifications and design without prior notice. The illustrations do not necessarily show the standard version of the machine.



Volvo Construction Equipment www.volvoce.com

Ref. No 20037501-B 2013.10 Volvo, Global Marketing English-21 SSL